

## PEEWEE™ Two-Piece Children's Toilet Toilet-In-A-Box

10" Rough-in



## **Features:**

- PeeWee Children's Toilet Ergonomically Designed for Toddlers
- 10" Rough-In
- Low Consumption Toilet (1.6 gpf/6.0 Lpf)
- Siphon Jet
- Fully Glazed Trapway

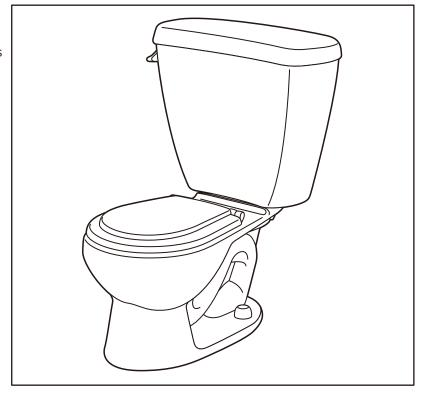
Toilet-In-A-Box Configuration

- Toilet Bowl
- Tank with Trip Lever
- Toilet Seat
- Wax Ring
- Floor Bolts

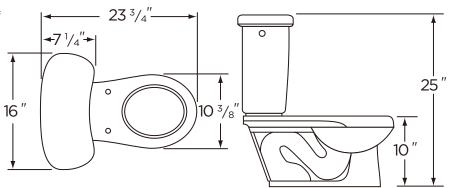


Height	25"
Width	16"
Depth	23 3/4"
Rough-in	10"
Trap Size	1 3/4"
Shipping Weight	68.2lbs

Complies or exceeds the requirements of ASME A112.19.2



**Specifications:** *Toilet-In-A-Box*—#21-601



THIS FIXTURE QUALIFIES
ACCORDING TO ASME TEST
PROCEDURES AS A LOW
CONSUMPTION WATER CLOSET
WITH AN AVERAGE CONSUMPTION
OF 1.6 GAL. OR LESS.



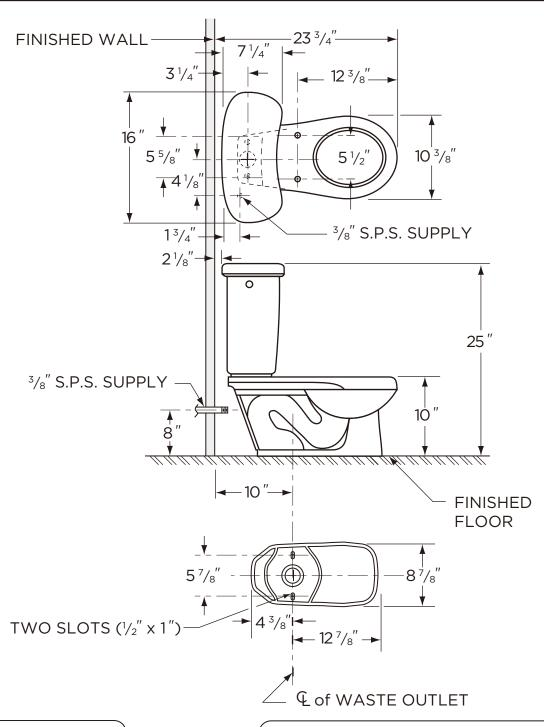


www.gerberonline.com

Job Name	
Date	
Model Specified	
Quantity	
Customer	
Contractor	
Architect/engineer	



Round Front, 10" Rough-in



## NOTES:

All dimensions are in inches.

Illustrations may not be drawn to scale.

## IMPORTANT:

Dimensions of fixtures are nominal and may vary within the range of tolerances established by ASME Standard A 112.19.2.

THIS FIXTURE QUALIFIES ACCORDING TO ASME TEST PROCEDURES AS A LOW CONSUMPTION WATER CLOSET WITH AN AVERAGE CONSUMPTION OF 1.6 gpf (6 Lpf) OR LESS.

VITREOUS CHINA